

# FPT300F

## Homopolymer Polypropylene

- Good Mold Release, Excellent Part Finish (Low Bloom)
- Suggested Uses Include Housewares, Caps and Closures, Mugs / Cups, Thin-Walled Containers

Property	Units	Typical Value	Test Method
Nominal Melt Flow Rate (230°C/2.16kg)	g/10 min	30	ASTM D1238
Tensile Strength at Yield (2 in/min, 50 mm/min)	psi MPa	4,800 33	ASTM D638
Elongation at Yield (2 in/min, 50 mm/min)	%	10	ASTM D638
Flexural Modulus (0.05 in/min, 1.3 mm/min, 1% secant)	psi MPa	200,000 1,379	ASTM D790A
Notched Izod Impact Strength at 23°C	ft-lbs/in J/m	0.7 37	ASTM D256A
Rockwell Hardness	R	104	ASTM D785

Information contained herein is considered accurate to our best knowledge. It is offered for your consideration and investigation, and is not to be construed as a representation or warranty, expressed or implied, for which Braskem assumes legal responsibility. Our warranties are limited to those expressly stated in formal contracts or in conditions of sale on our invoices and order acceptances. Conditions and methods of use vary and are beyond the control of Braskem. Braskem, therefore, disclaims any liability incurred as a result of the use of its products in accordance with the data contained herein. No information herein shall be construed as an offer of indemnity for infringement or as a recommendation to use these products in such a manner as to infringe any patent, domestic or foreign.

For cautions and other information relating to handling of

550 Technology Drive

Revision Date: Monday, March 23, 2009

and exposure to this product, please see material safety data sheet code number C4001 published by Braskem.

Pittsburgh, PA 15219 1-800-223-8871

www.braskem.com



FDA, Title 21 CFR Food & Drug Contact

Raw Material Product Data Sheet		
Product Name: MRPWH01	Revision #: A	
Revision Date	03/07/2019	
Effective Date	07/01/2019	

☐ Not

Product Name:				
MRPWH01				
Product Description:				
FDA Compliant White colorant, intended to be used with injection-molded plastic resin				
Product Data:				
Additives	None			
Typical Properties Typical Value				
Delta E Tolerance	Less than 2.00			
Visual Evaluation	Visual match to approved color standard			

This colorant formulation has been manufactured using FDA approved ingredients and, when used appropriately (with an FDA approved resin), will meet FDA contact applications regulated under the provisions of the Food, Drug, and Cosmetic Act (and subsequent amendments as outlined in Title 21 of the Code of Federal Regulation.

**FDA Compliance/Status** 

Additional Compliance/Status (and amendments as of the date of this document)

Proposition 65, Safe Drinking Water and Toxic Enforcement Act	□ Not
CONEG, Model Toxics in Packaging Legislation	□ Not
EU 2015/863, as regards the list of restricted substances, RoHS	□ Not

For further regulatory information, please contact Mold Rite Plastic's customer service or sales department.

This product data sheet addresses all colorants that meet the above requirements & specifications. Data was obtained from supplier product data sheets (where applicable). This data is intended to be used as a guide only. It is ultimately the customer's responsibility to determine the suitability of the material for their specific application, and to be responsible for assuring compliance with all applicable laws and regulations.



### **Product Data Sheet**

MRP Description:(A01)MRPLN04.020 FOAM R SFYP

### MRPLN04 – Universal Heat Seal Foam Liner

#### **Product Description**

This product is a 1 piece universal heat seal consisting of foam backing, paper, aluminum foil and heat seal layer
This specification, designated by Mold-Rite Plastics, covers all liners that meet the typical value data listed below;
Polystyrene Foam
Paper
Aluminum Foil
Heat Seal Coating

#### **Regulatory Compliance**

FDA. Title 21 CFR Section 177.1210 (Closure with Sealing Gaskets for Food Containers, RoHS Compliant CONEG/Heavy Metal Compliant Proposition 65 Compliant

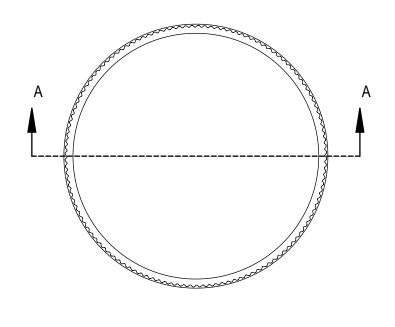
<b>Typical Properties</b>	Typical Value
Overall Thickness	.024 +/- 10%
Drug Master File	16574
Printed	R SFYP
Oxygen Transmission	Essentially Zero
Water Vapor Transmission	Essentially Zero

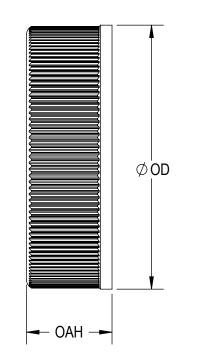
For further regulatory information, contact Mold-Rite Plastics customer service or sales department.

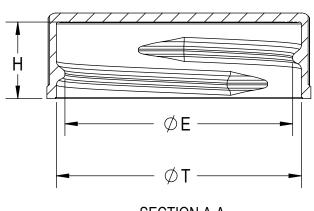
Notes: These are typical properties not to be construed as specifications. Mold-Rite Plastics reserves that right to include any other liner that meets that above data values and regulatory requirements.

This product data sheet covers multiple liners that meet the above typical data values and regulatory requirements. All listed liners have similar physical, chemical and processing properties. Listed known liners: HS035, HS 035N, HS205, FS5-8, HSS-5.6

All results were obtained from manufacturer product data sheets (where applicable). The data are intended as a general guide only and do not necessarily represent results that may be obtained elsewhere. The use of Mold-Rite Plastics products must be guided by the users own methods for selection of proper formulation. Mold-Rite Plastics disclaims any responsibility for misuse or miss application of its products. Mold-Rite Plastics liability and customer's exclusive remedy for any claims arising out of sales of its products are expressly limited at customer option for replacement not to exceed the purchase price plus transportation charges thereon in respect to any material which damage is claimed.







**SECTION A-A SCALE 2:1** 

THREAD DETAIL INFORMATION: 6 THREADS PER INCH, 0.167" PITCH				
REFERENCE	TOLERANCE	UNITS	DIMENSION	
Е	±0.010 [0.25]	in [mm]	1.182 [30.02]	
T	±0.010 [0.25]	in [mm]	1.276 [32.41]	
Н	±0.010 [0.25]	in [mm]	0.398 [10.11]	
OAH	±0.010 [0.25]	in [mm]	0.445 [11.3]	
OD	±0.010 [0.25]	in [mm]	1.375 [34.93]	
PART WEIGHT	±0.30	g	2.10	

# STATIC TORQUE RECOMMENDATION

15-25 in-lbs
THIS REQUIREMENT MAY VARY DEPENDING UPON BOTTLE MATERIAL, NECK FINISH, AND CAPPING EQUIPMENT

THE CLOSURE DIMENSIONS
DEPICTED ARE THOSE WHICH HAVE GENERALLY BEEN FOUND TO BE FUNCTIONAL BASED ON INDUSTRY EXPERIENCE BECAUSE OF VARIABILITY IN GLASS AND PLASTIC CONTAINER FINISHES, EACH CLOSURE/FINISH SYSTEM SHOULD BE INDIVIDUALLY EVALUATED AND TESTED TO ENSURE IT MEETS APPLICABLE PERFORMANCE CRITERIA. SEE QUALITY ASSURANCE SPECIFICATIONS FOR ADDITIONAL INFORMATION.

MOLD-RITE, WEATHERCHEM AND STULL TECHNOLOGIES RESERVES THE RIGHT TO REVISE ANY OR ALL SPECIFICATIONS AND REQUIREMENTS.

### DRAWING TYPE: CUSTOMER

REPLACES DRAWINGS: DIMENSIONS ENCLOSED IN ( ) INDICATE REFERENCE DIMENSIONS AND NO TOLERANCE LIMITS ARE ESTABLISHED C-3007

TOLERANCES UNLESS OTHERWISE SPECIFIED				
TOLERANCE	DIMENSION (mm)	TOLERANCE		
±0.006	0-20	±0.152		
±0.008	21-30	±0.203		
±0.012	31-70	±0.305		
±0.016	71-100	±0.406		
±0.020	101-150	±0.508		
±0.024	151-200	±0.610		
±0.032	201-250	±0.813		
	TOLERANCE ±0.006 ±0.008 ±0.012 ±0.016 ±0.020 ±0.024	TOLERANCE DIMENSION (mm)  ±0.006 0-20  ±0.008 21-30  ±0.012 31-70  ±0.016 71-100  ±0.020 101-150  ±0.024 151-200		

ANGULAR TOLERANCE ± 2°

PROPRIETARY AND CONFIDENTIAL THIS DRAWING IS PROTECTED BY COPYRIGHT AND CONTAINS INFORMATION PROPRIETARY TO MOLD-RITE, WEATHERCHEM AND STULL TECHNOLOGIES. ANY REPRODUCTION, DISCLOSURE, OR USE OF ITS CONTENTS OR ANY PART THEREOF IS EXPRESSLY PROHIBITED EXCEPT AS MOLD-RITE, WEATHERCHEM AND STULL TECHNOLOGIES OTHERWISE MAY AGREE IN WRITING



THIRD ANGLE PROJECTION

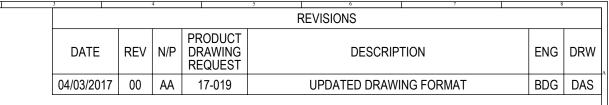
DISTRIBUTION DRAWING NAME CODE

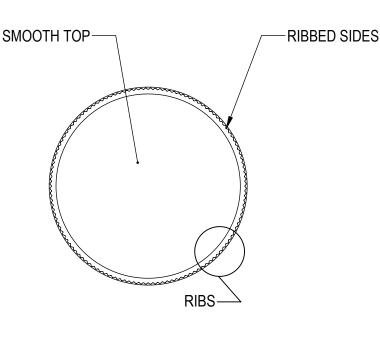
33-400 CT

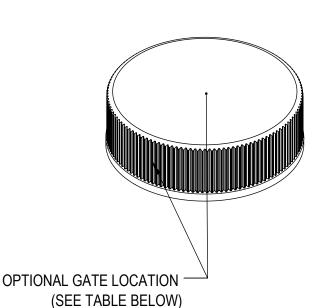
RS (RIBBED SIDES, SMOOTH TOP)

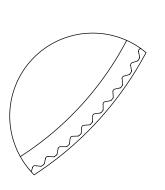
DRAWING NUMBER CQA - 10040 MATERIAL **POLYPROPYLENE** DAS 4/6/2017 DRAWN BY. MODEL NUMBER JDM 5/5/2017 PM 10674 33-400 CT

ENG APPR. SHEET SIZE SHEET REV.NP SCALE ADP 05/05/2017 QA APPR. 1:1 8.5in\*11in 00.AA 1 of 3









**DETAIL RIBS SCALE 5:1** 

MOLD NUMBER	GATE LOCATION
33001	SIDE
33003	SIDE
33010	SIDE
33014	TOP CENTER

THE CLOSURE DIMENSIONS
DEPICTED ARE THOSE WHICH HAVE GENERALLY BEEN FOUND TO BE FUNCTIONAL BASED ON INDUSTRY EXPERIENCE BECAUSE OF VARIABILITY IN GLASS AND PLASTIC CONTAINER FINISHES, EACH CLOSURE/FINISH SYSTEM SHOULD BE INDIVIDUALLY EVALUATED AND TESTED TO ENSURE IT MEETS APPLICABLE PERFORMANCE CRITERIA. SEE QUALITY ASSURANCE SPECIFICATIONS FOR ADDITIONAL INFORMATION.

MOLD-RITE, WEATHERCHEM AND STULL TECHNOLOGIES RESERVES THE RIGHT TO REVISE ANY OR ALL SPECIFICATIONS AND REQUIREMENTS.

DRAWING TYPE: CUSTOMER				
REFERENCES: 33001, 33003, 3	33010, 33014	DIMENSIONS ENCLOSED IN ( ) INDICATE REFERENCE DIMENSIONS AND NO TOLERANCE LIMITS ARE ESTABLISHED		
T	OLERANCES UNLESS	OTHERWISE SPECIF	FIED	
DIMENSION (inches)	TOLERANCE	DIMENSION (mm)	TOLERANCE	
0-0.787	±0.006	0-20	±0.152	
0.788-1.181	±0.008	21-30	±0.203	
1.182-2.756	±0.012	31-70	±0.305	
2.757-3.937	±0.016	71-100	±0.406	
3.938-5.096	±0.020	101-150	±0.508	
5.097-7.874	±0.024	151-200	±0.610	
7.875-9.843	±0.032	201-250	±0.813	
ANGULAR TOLERANCE ± 2°				
DDODDIETADY AND CONFIDENTIAL				

Innovative • Reliable • Responsive

DISTRIBUTION DRAWING NAME CODE

33-400 CT RS (RIBBED SIDES, SMOOTH TOP)

REV.NP

00.AA

DRAWING NUMBER CQA - 10040

8 .5 X 11

THIS DRAWING IS PROTECTED BY COPYRIGHT AND CONTAINS INFORMATION PROPRIETARY TO MOLD-RITE, WEATHERCHEM AND STULL TECHNOLOGIES. ANY REPRODUCTION, DISCLOSURE, OR USE OF ITS CONTENTS OR ANY PART THEREOF IS EXPRESSLY PROHIBITED EXCEPT AS MOLD-RITE, WEATHERCHEM AND STULL TECHNOLOGIES OTHERWISE MAY AGREE IN WRITING

DRAWN BY. DAS ENG APPR.

4/6/2017

MATERIAL **POLYPROPYLENE** 

MODEL NUMBER 5/5/2017 PM 10674 33-400 CT SHEET SIZE SHEET SCALE QA APPR. ADP 05/05/2017

